






LIVE EXTRA ORDINARY

Experience extra-ordinary living in a lush new community where small town charm with rich heritage is intertwined amongst huge swathes of green space with woodlands, parks and trails.

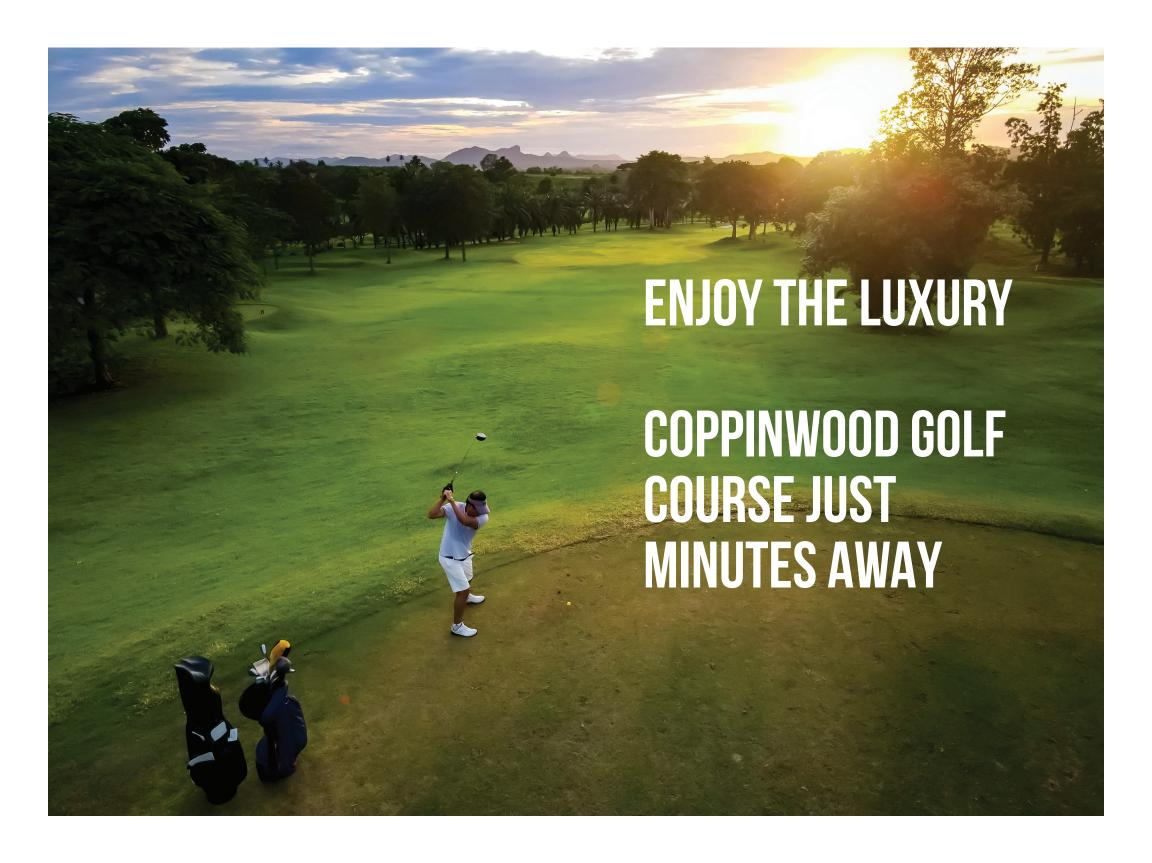
This location is perfect for families who want a comfortable place to call home while also accommodating the changing needs of a growing family.

Just minutes from the well known town of Goodwood where Schitt's Creek was filmed and located within town are several world-class golf courses, offering some of the best greens in the region. To the north you will find the Herrema soccer fields, conveniently connected to the Trans-Canada Trail, adjacent to Wyldwood Trail.



LIVE AMONGST UNTOUCHED BEAUTY





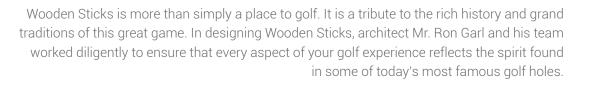


Established in 1958, we are one of the older venues in Durham Region that has evolved from a 9 hole golf course to our current facility featuring an 18 hole course with driving range.













CREATE
MOMENTS
THAT YOU'LL
NEVER
FORGET









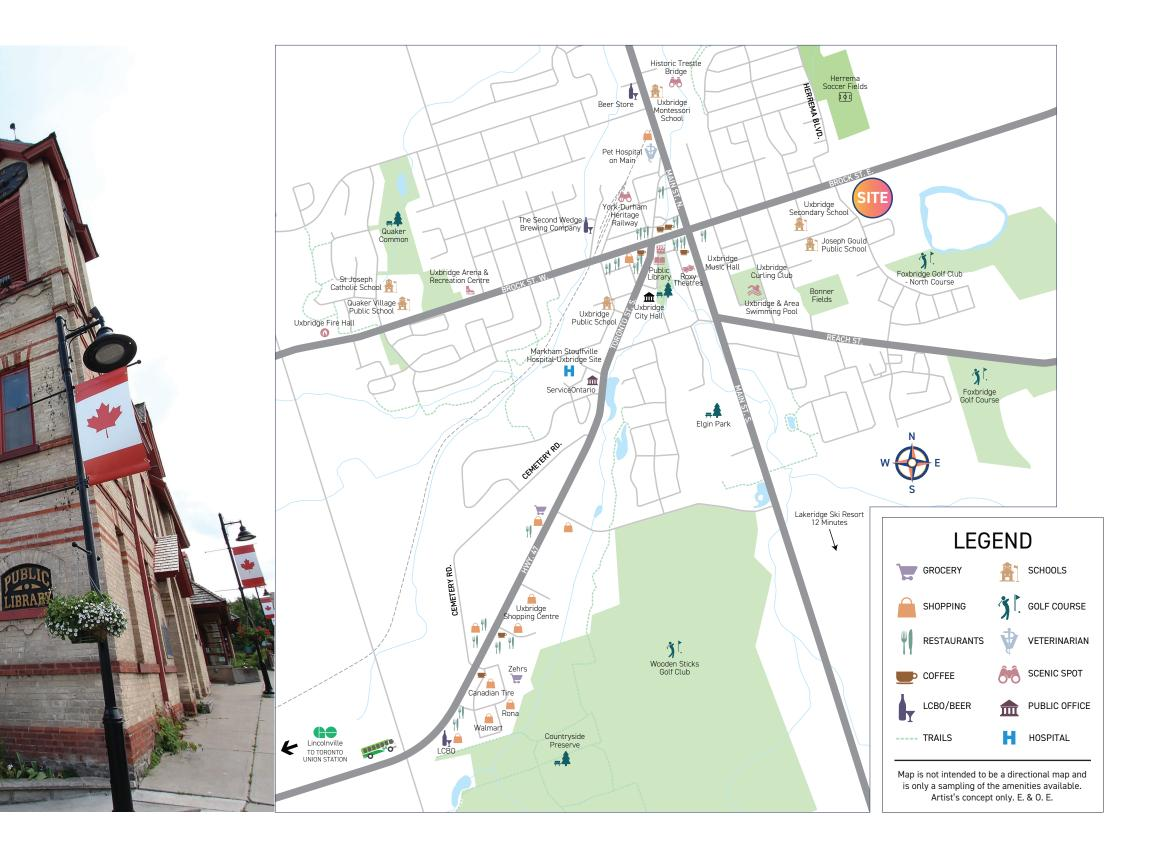
SURROUND YOURSELF WITH AMAZING AMENITIES



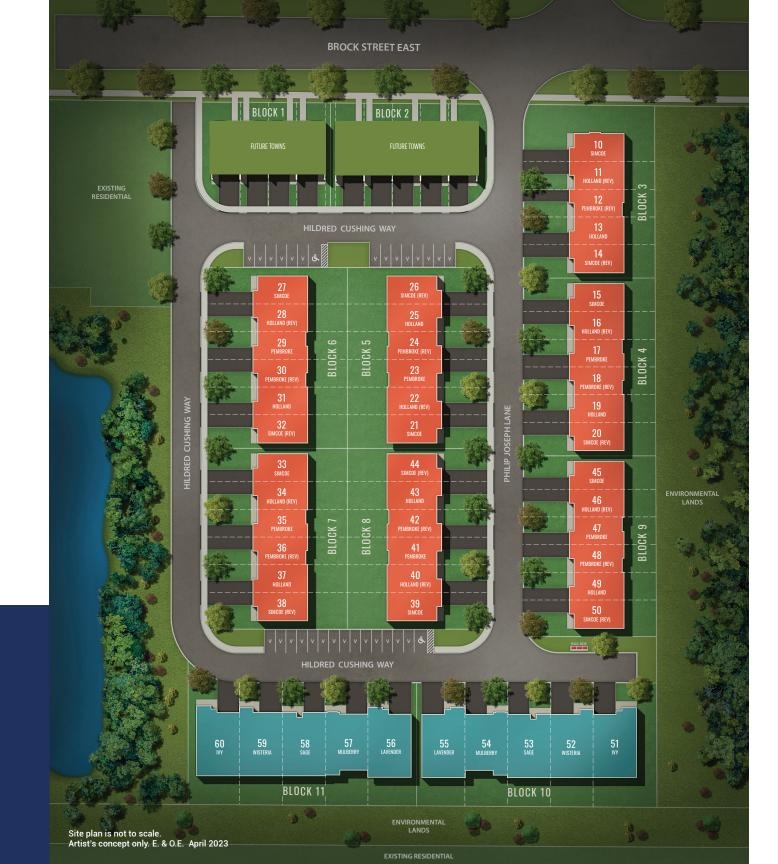








HE SITE PLAN







35' BUNGALOFT TOWNHOMES

23' FAMILY SIZED TOWNHOMES



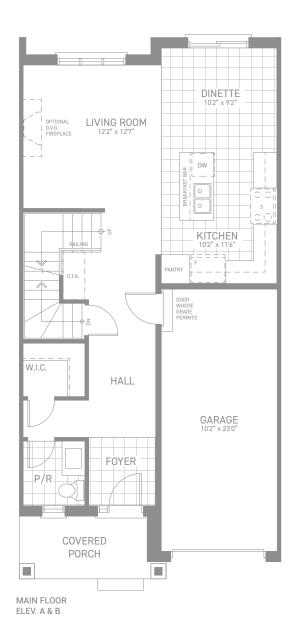


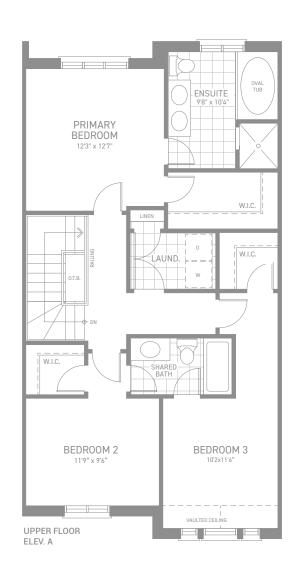


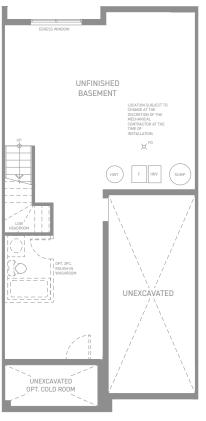


THE PEMBROKE - INTERIOR 1709 sq. ft.





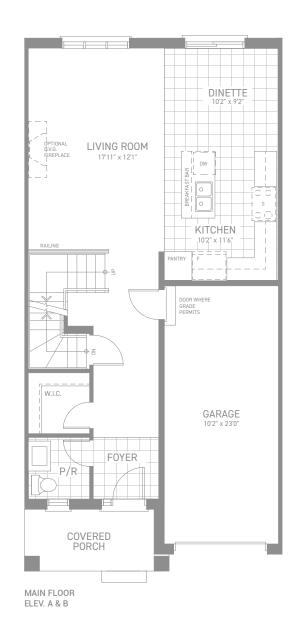


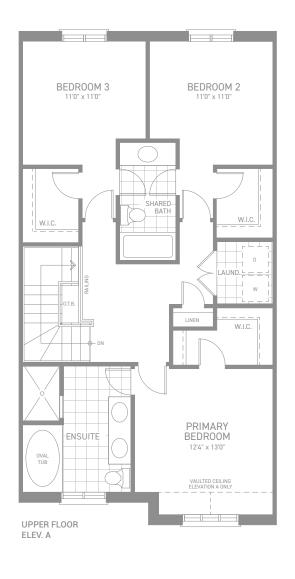


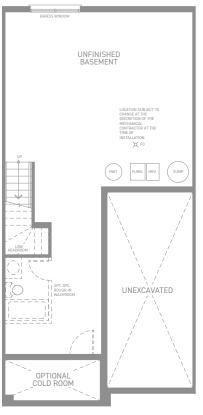
BASEMENT ELEV. A & B

THE HOLLAND - INTERIOR 1742 sq. ft.









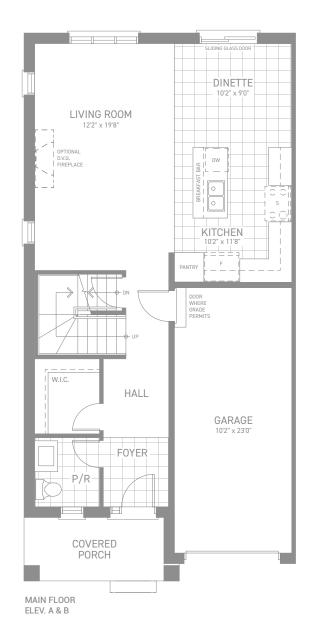
BASEMENT



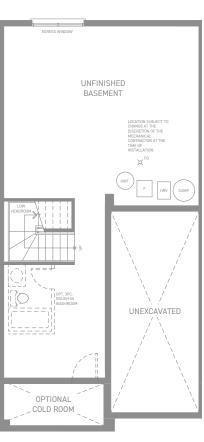


THE SIMCOE I - END 1791 sq. ft.





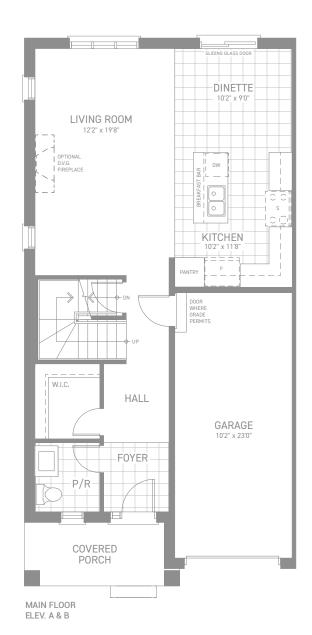


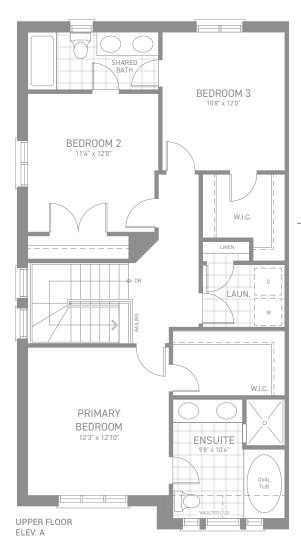


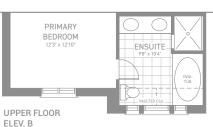
BASEMENT ELEV. A & B

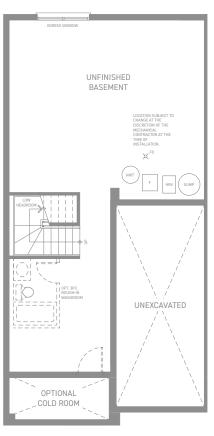
THE SIMCOE II - CORNER 1791 sq. ft.











BASEMENT ELEV. A & B



35' BUNGALOFT TOWNHOMES





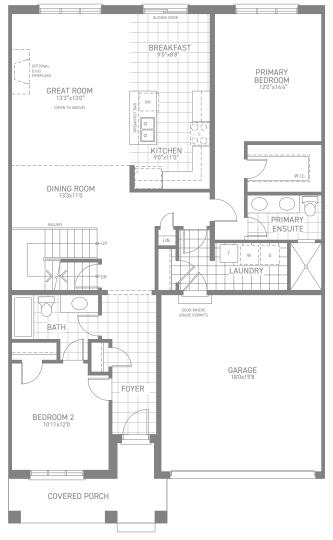


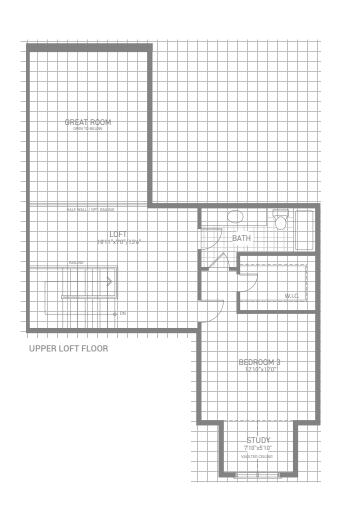


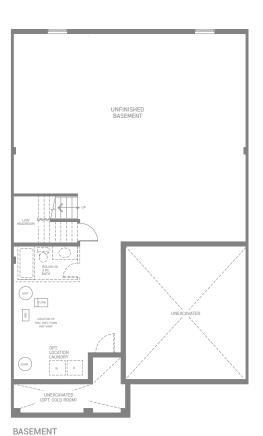


THE SAGE - INTERIOR 2151 sq. ft.







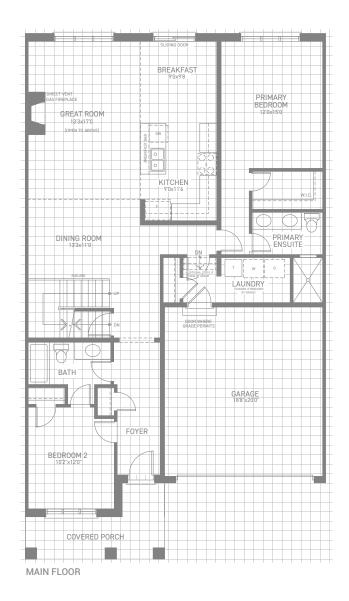


MAIN FLOOR

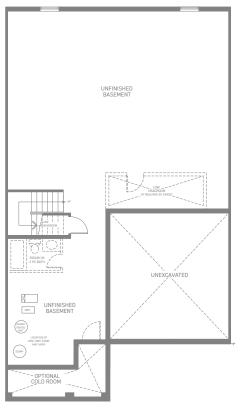
The floor plans and elevations shown are preconstruction plans and may be revised or improved as necessitated by architectural controls and the construction process. The measurements adhere to the rules and regulations of the tarion warranty corporation's official method for the calculation of floor area. Actual usable floor space may vary from the stated floor area. Locations of Furnace, hot water tank, posts and beams may vary and are to be determined by architect and purchasers shall be deemed to accept the same. E. & O.E. May 2023.

THE WISTERIA 2190 sq. ft.










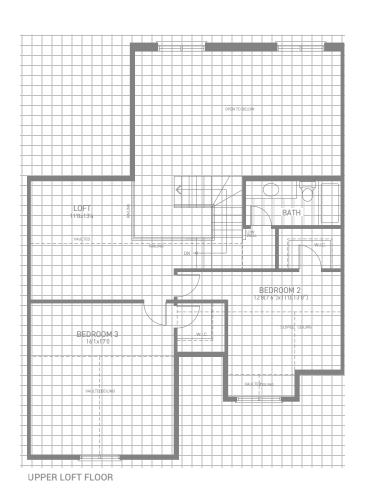
BASEMENT

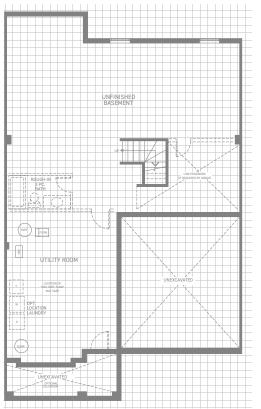


THE MULBERRY - INTERIOR 2286 sq. ft.







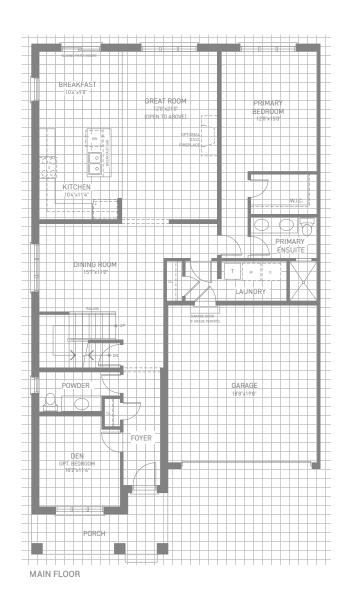


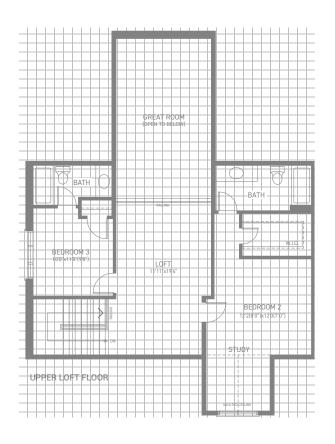
BASEMENT

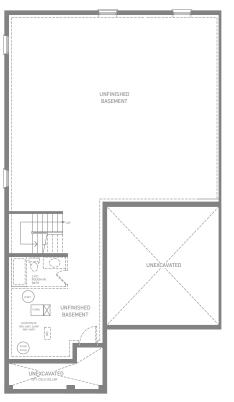
MAIN FLOOR

THE IVY - CORNER 2498 sq. ft.










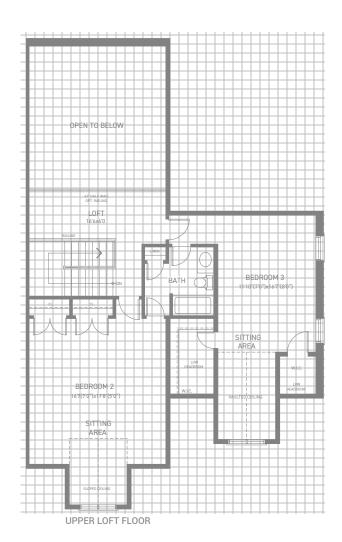
BASEMENT

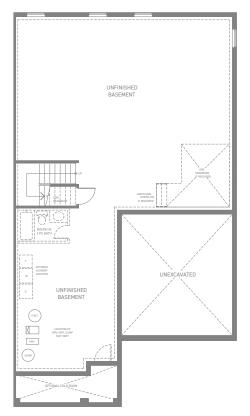


THE LAVENDER - END 2712 sq. ft.









BASEMENT



FEATURES & FINISHES

EXTERIOR FINISHES

- Elevations are principally all clay brick construction with brick arches, soldier coursing and colour coordinating mortar, as per plan.
- Architectural features such as raked masonry joints, decorative stone as per front elevation.
- Architectural asphalt roof shingles from vendor's predetermined colour schemes.
- Maintenance-free aluminum soffit fascia, eaves trough, and downspouts, as per elevation.
- · Vinyl sliding patio doors with screen, as per plan.
- Low maintenance vinyl casement, sliders, or thermo-fixed glass windows throughout, as per plan.
- Muntin bars on front elevation. Colours are as per vendor's predetermined colour schemes.
- Basement windows to be white vinyl sliders. Transom windows on main floor, as per plan.
- Screens on all operational windows.
- Premium sectional roll-up garage doors with decorative windows, as per plan.
- Professionally graded and sodded lot.
- Front entry to have precast slab walkways and steps as required.
- Poured concrete garage floor with grade beams for structural reinforcement
- Two exterior water taps, one in garage and one at rear of home.
- Exterior front door with brushed nickel package including grip set and dead bolt.
- Convenient direct access to home from garage where grading permits,

as per plan. Landing & steps may be required.

 Coach lamps at garage and front door and exterior light fixture at the rear door, as per plan.

INTERIOR FINISHES & FEATURES

- 9' ceilings on main and cathedral/coffered/vaulted ceilings as per plan. 8' on all second floors and loft plans.
- Main staircases in finished areas to be oak in natural finish and all mid-height andings to have prefinished oak strip flooring with natural finish. Secondary staircase to the basement to be paint grade stairs, as per plan.
- Interior railings in natural finish oak to have upgraded 1 " (approx.) spindles on all finished areas.
- Hallway railings to be installed on natural finish oak nosing, as per plan.
- · All walls, trim and doors white.
- Smooth ceilings on main floor and stippled ceilings with smooth borders on second floors (except laundry and bathrooms).
- Casing approximately 2 ¾" intergraded backband on all windows and doors and upgraded baseboards approximately 4 ¼" high.
- · All archways on main floor are trimmed, as per plan.

FLOOR COVERINGS

- Choice of 40oz broadloom with 12mm chip foam underpad in all designated floor areas as per plan from vendor's standard samples.
- Ceramic flooring from vendor's standard samples in foyer, kitchen, breakfast, bathrooms, and laundry as per plan.

KITCHEN

- Double stainless-steel kitchen sink with washer less single lever faucet with pull out spray.
- · Heavy-duty receptacle for stove.
- Electrical outlets for refrigerator and at counter level for small appliances.
- Quality cabinetry selected from vendor's standard samples with space for dishwasher, extended height upper cabinets and one bank of drawers.
- · Rough-in plumbing and electrical for dishwasher.
- Cabinet with 6" venting and standard plug required for future over the range Microwave.

BATHROOMS & LAUNDRY

- White bathroom fixtures in ensuites, shared baths and main baths. Pedestal sinks to be white.
- · Oval tub in master ensuite, as per plan.
- Luxuriously appointed ensuites featuring double sinks, as per plan
- Master ensuites feature shower with standard marble surround and recessed shower light, as per plan.
- Vanity cabinets include choice of styles and colours from vendor's standard samples.
- · Mirrors in all bathrooms.
- · Heavy-duty receptacle and outside vent for dryer.
- Ceramic wall tiles from vendor's standard samples in all tub and shower enclosures.
- Single lever faucet in all vanities, tubs, and showers, as per plan, excluding oval

tubs. Oval tubs receive hot and cold taps with roman spout.

- · Pressure balanced shower controls.
- · Exhaust fans in all bathrooms.
- · Privacy locks on all bathroom doors.
- Laundry area with connections for water and drain.
- Laundry tub with base cabinet, and uppers as per plan.

ELECTRICAL

- 100 AMP electrical service with breaker panel and copper wiring throughout.
- Weatherproof electrical outlets, one in garage and one at the rear door.
- Electrical outlet provided in garage for future garage door openers.
- White switches and receptacles throughout.

- · All rooms to have switch-controlled quality ceiling light fixture.
- Smoke detectors provided as per Ontario Building Code.
- Carbon monoxide detector provided as per Ontario Building Code
- All bathroom electrical duplex receptacles protected by ground fault interrupter.
- Electric door chimes at main door entry.
- Cable TV and telephone rough-in in Family Room and Master Bedroom.
- Rough-in for Central Vacuum in finished areas dropped to the basement ceiling.

ENERGY SAVING FEATURES

- High efficiency forced gas central heating, HRV, and rough-in for central air conditioning system.
- · Gas fired hot water tank (rental).
- Metal insulated entry door with glass insert and high-quality weather stripping
- Upgraded foam insulation above garage and porch ceilings with living areas above.
- Attic space with R60 insulation.
- · Exterior walls with R24 insulation.
- Basement insulation wrap with R20 insulation, as per Building Code.
- · Garage ceiling R31.
- · Energy Star Certified.

QUALITY CONSTRUCTION

- Poured concrete basement walls damp-proofed with additional foundation wrap to enhance overall water resistance.
- Steel post and beam construction.
- Engineered truss-joist floor system, to allow for minimal use of structural posts.
- Windows and exterior doors fully sealed with high quality caulking.
- Covered porches as per plan. Porches are poured concrete.
 Decorative columns as per plan. Railings installed subject to grading requirements.

All purchasers' selections from standard samples. A wide variety of upgrades and options are available. Specifications, terms, and conditions are subject to change without notice. Builder has the right to substitute materials and fixtures of equal or better value. As constructed homes may not include all the features listed in Schedule B, purchasers are advised to examine constructed homes to determine what features are included. E. & O. E.

MATERIALS, SPECIFICATIONS, AND FLOOR PLANS ARE SUBJECT TO CHANGE WITHOUT NOTICE. ALL RENDERINGS ARE ARTIST CONCEPTIONS. ALL FLOOR PLANS ARE APPROXIMATE DIMENSIONS. ACTUAL USABLE FLOORSPACE MAY VARY FROM THE STATED FLOOR AREA. E & OE.



ENRICHING THE QUALITY OF PEOPLES LIVES

Since the 1980s, family-owned and operated Oxford Developments has carved an impressive niche in the land development and construction industries across the Greater Toronto Area. This forward-thinking firm has extensive experience in creating residential, and estate residential communities that satisfy the highest criteria in design and constructive excellence.

The company has expanded to work with a series of builder partners who embrace the tradition on which Oxford Developments was created. We work together to streamline the process for our clients, from concept to completion. For us, building effective relationships paves the way to building superb homes and communities.











